

A decentralized app that provides you a simple and fast overview of your trades and de-fi wallets. Our goal is to provide simple, effective and user-friendly tools for your everyday de-fi activities.

Litepaper





More than 100 million people around the world are now using cryptocurrencies - and a growing number of baby boomers and Gen Xers are becoming interested in bitcoin and other tokens, according to two separate reports.

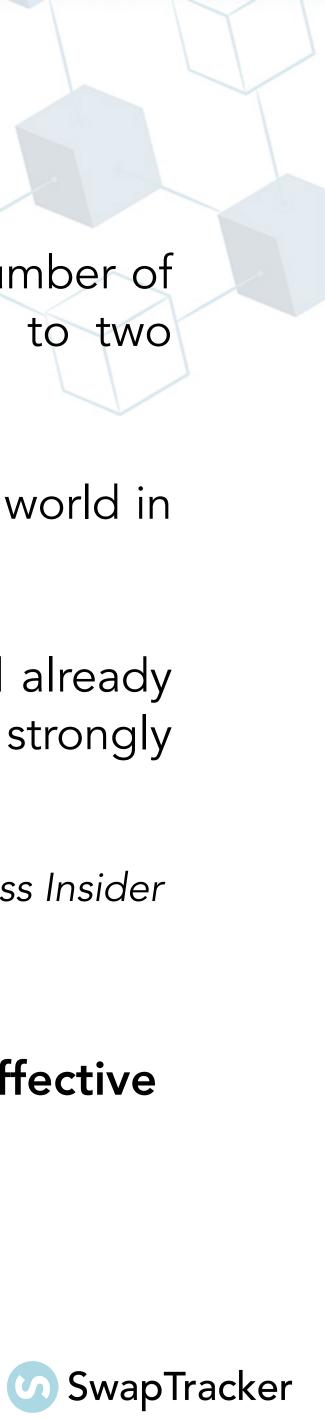
A report from exchange Crypto.com estimated that there were 106 million crypto users around the world in January 2021, following a 16% jump in participants that month alone.

A separate survey from financial advisory group deVere found 70% of its clients aged over 55 had already invested in digital currencies, or were planning to do so, in 2021, despite bitcoin and others being strongly associated with younger, millennial investors.

Small crypto and de-fi investors are constantly growing and our mission is to provide simple, effective and user-friendly tools for their everyday de-fi activities.

The Market

- Business Insider



The main problem is that there is no way to fully track your profits and losses in real time; on each "trade" the investor must calculate everything manually. All this causes loss of time and energy.





No way to track all your profits and losses in real time after buying an X amount of any token on PancakeSwap and/or UniSwap

No unique dapp that allows you to exchange any token, track your trades and your wallets all in a single place

The Problem

Beginners who are just starting trading tokens cannot find any user-friendly and intuitive software that allows them to use all the basic trading features



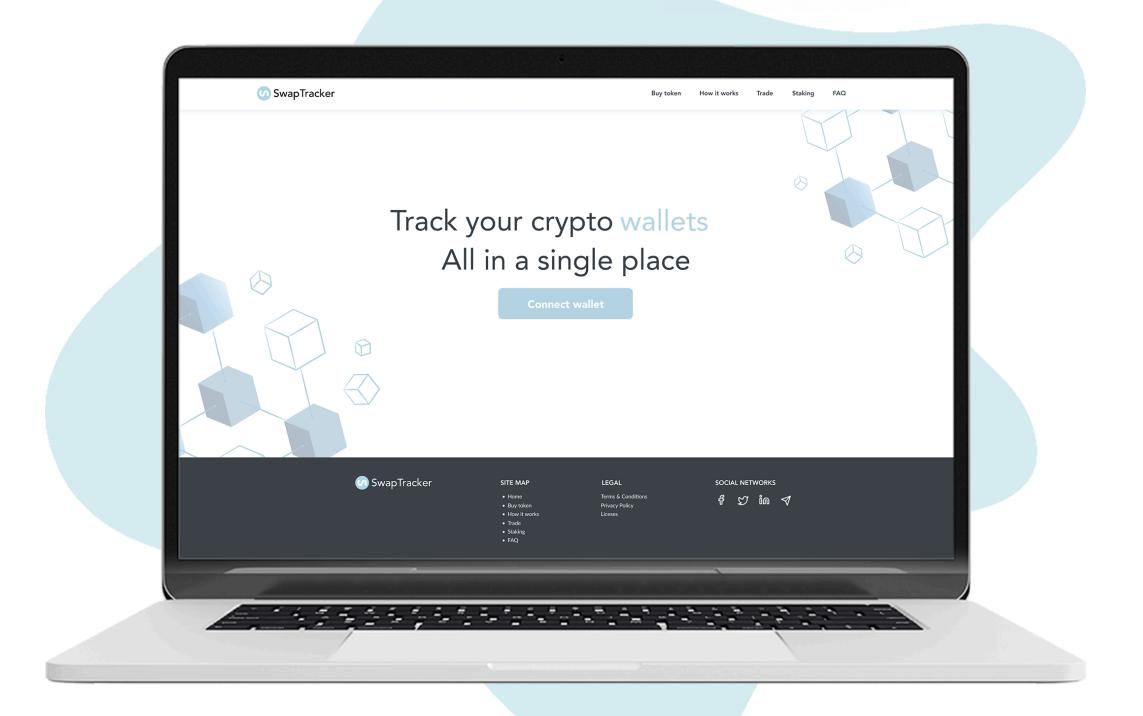


SwapTracker provides you a simple and fast overview of your trades and de-fi wallets providing simple, effective and user-friendly tools for your everyday de-fi activities, all in a single place.

Our main features:

- Dashboard with overview and graphs
- Wallet tracker
- Trade tracker (with profit/loss)
- Internal exchange
- Farm and stake

The Solution

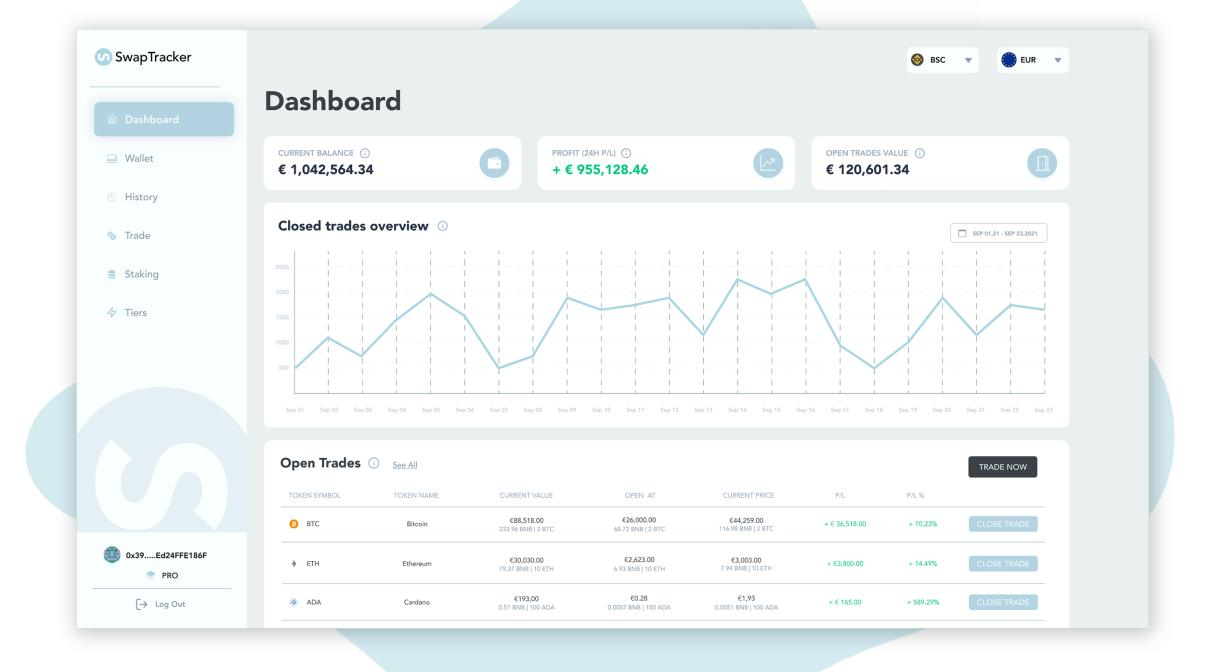






Dashboard

After connecting the preferred de-fi wallet (such as MetaMask, Trust Wallet, Ledger Wallet, WalletConnect), the users will be able to access all the main informations such as wallet balance, last open trades, 24h profit/loss and a real-time graph counting the closed trades profits.



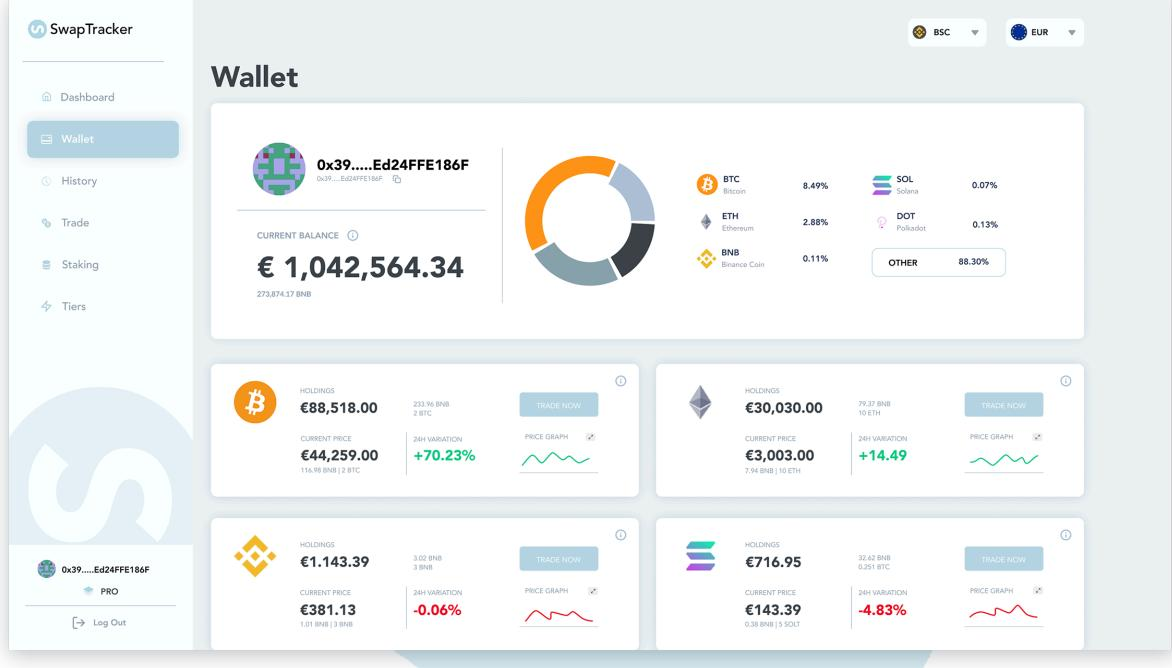





Wallet Tracker

SwapTracker is able to keep track of all the tokens contained in the connected wallet. Users are able to change network (ETH or BSC) and the FIAT currency with the upper-right dropdown menus.

6 | Features | Wallet Tracker





Trade Tracker

ທ SwapTracker

Calculating the token profits and losses manually is just a waste of time, let us do all the work for you. SwapTracker keeps track of all trades made on our internal BSC and ETH exchange and displays the real-time updated profits and losses. Users are able to click on "CLOSE TRADE" to be redirect to our internal exchange and sell automatically the amount previously bought.

Histor		1,21 - SEP 23,2021							O- Hid
TOKEN SYMBOL	TOKEN NAME	CURRENT VALUE	OPEN AT	CURRENT PRICE	P/L	P/L %	OPEN DATE	CLOSED DATE	
BTC	Bitcoin	€88,518.00 233.96 BNB 2 BTC	€26,000.00 68.72 BNB 2 BTC	€44,259.00 116.98 BNB 2 BTC	+ € 36,518.00	+ 70.23%	19/07/2021	-	CLOSE TR
♦ ETH	Ethereum	€30,030.00 79.37 BNB 10 ETH	€2,623.00 6.93 BNB 10 ETH	€3,003.00 7.94 BNB 10 ETH	+ €3,800.00	+ 14.49%	24/09/2021	-	CLOSE TR
🔅 ADA	Cardano	€193,00 0.51 BNB 100 ADA	€0.28 0.0007 BNB 100 ADA	€1,93 0.0051 BNB 100 ADA	+ € 165.00	+ 589.29%	30/01/2021		CLOSE TR
🔅 BNB	Binance Coin	€1,143.39 3.02 BNB 3 BNB	€381.36 1.01 BNB 3 BNB	€381.13 1.01 BNB 3 BNB	-€0.69	- 0.06%	05/10/2021		CLOSED TR
× XRP	XRP	€920,600.00 2433.19 BNB 1.000.000 XRP	€0,06 0.000002 BNB 1.000.000 XRP	€0.9206 0.0024 BNB 1.000.000 XRP	+ € 914.600	+ 15243.33%	03/03/2021	05/10/2021	CLOSE
SOL	Solana	€716.95 1.89 BNB 5 SOL	€150.66 0.40 BNB 5 SOL	€143.39 0.38 BNB 5 SOL	- € 36.35	- 4.83%	09/07/2021	-	CLOSE TRA
	Polkadot	€1,363.00 3.606 BNB 50 DOT	€25.61 0.0674 BNB 50 DOT	€27.26 0.0717 BNB 50 DOT	+ € 82.50	+ 6.44%	22/09/2021	05/10/2021	CLOSE

[→ Log Out

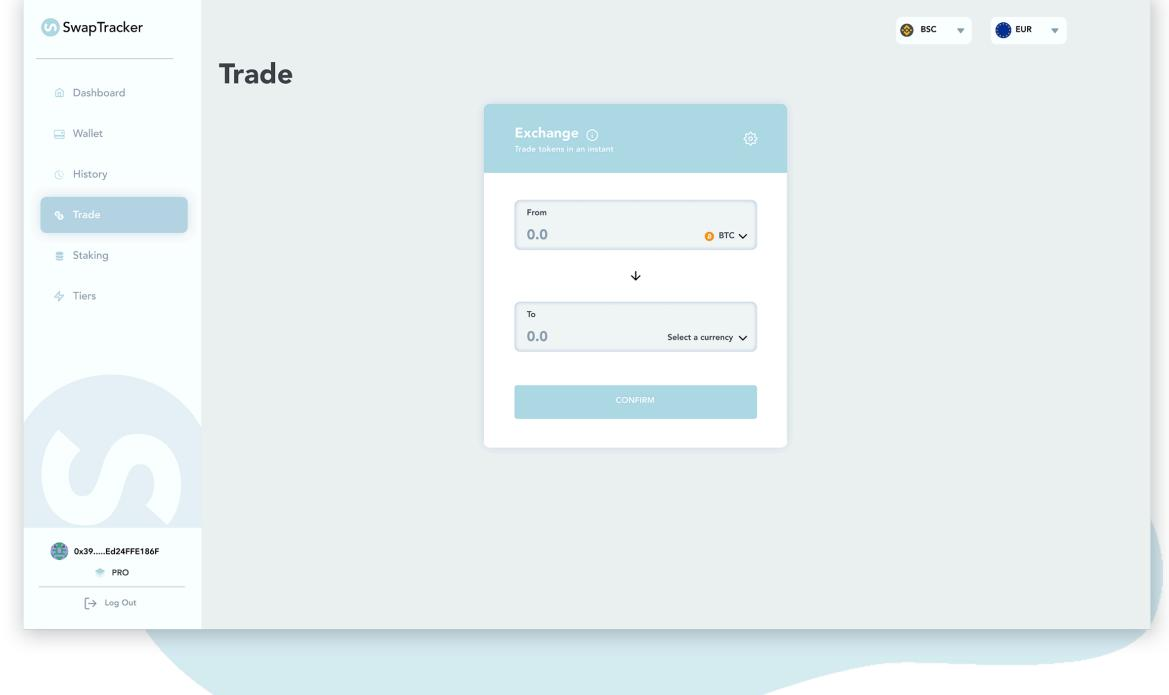





After choosing the preferred network, SwapTracker will allow users to swap any token on our internal DEX, which mirrors the standard PancakeSwap or UniSwap exchanges. Each amount bought on our exchange will be recorded on the "history" section as an open trade.

8 | Features | Exchange

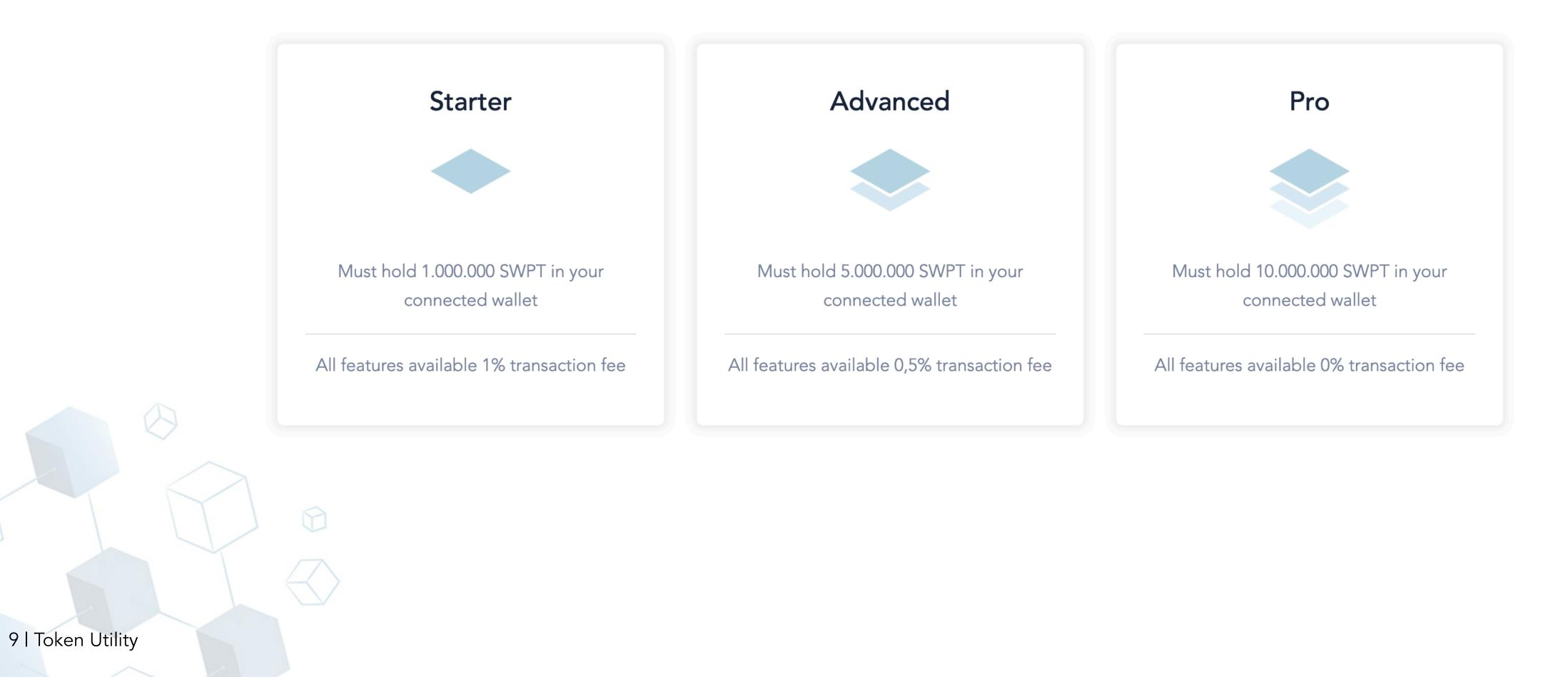
Exchange





SWPT Token Utility

The SWPT token utility is directly related to the user software usage. Users are able to use SwapTracker just by holding an amount of SWPT token. The 3 tiers all have the same features available, but with different commissions. Commissions are paid by users on each trade open using our internal exchanges.







Supported Chains

SwapTracker will operate on the currently two most used trading chains: BSC (with PancakeSwap exchange integration) and ETH (with UniSwap exchange integration).





10 | Supported Chains

PancakeSwap







Roadmap

Ledger Wallet integration

WalletConnect integration

Litepaper release and distribution Platform design Farm and staking Public sale through IDO First stages development Online community building Liquidity locked PancakeSwap Listing

First BETA release on ETH network with MetaMask integration ETH internal exchange development

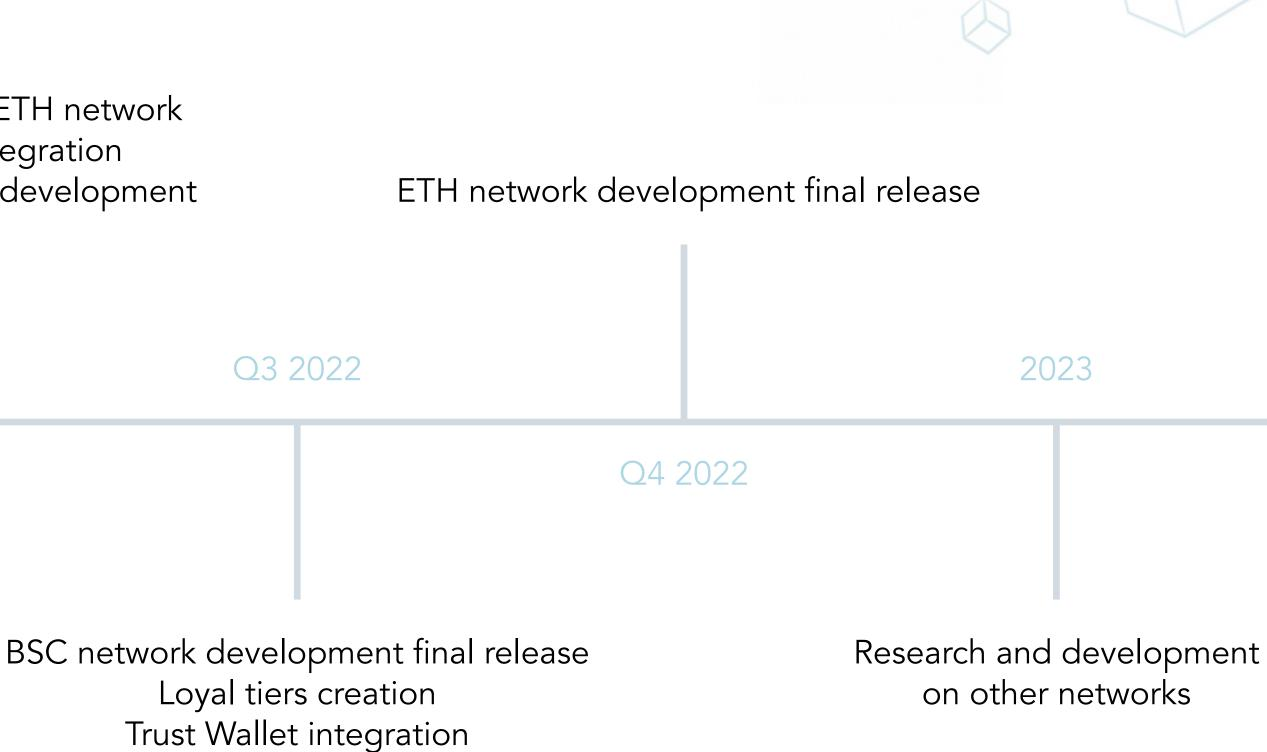
Q2 2022

Q1 2022

Q4 2021

First BETA release on BSC network with MetaMask integration BSC internal exchange development

11 | Roadmap







Thomas Macorig Founder & CEO



Team

Gabriele Polese Co-Founder & COO





Token: SWPT Total supply: **200.617.300.000**

Category	Percentage	Tokens	Price 1BNB/SWPT	Total Raise BNB	Vestingmonths	Note
Liquidity	5,1%	10.231.482.300,00				100% Starting from listing
Public Sale	10%	20.061.730.000,00	13.250.000 SWPT	1.500	3 months	25% Starting from listing and 25% onwords monthly
Founders	15%	30.092.595.000,00			10 months	5% Starting from listing and 5% onwords every 15 days
Advisors	10%	20.061.730.000,00			10 months	5% Starting from listing and 5% onwords every 15 days
Strategic Reserve	24,9%	49.953.707.700,00			10 months	5% Starting from listing and 5% onwords every 15 days
Marketing	15%	30.092.595.000,00			10 months	5% Starting from listing and 5% onwords every 15 days
Ecosystem Growth	14%	28.086.422.000,00			10 months	5% Starting from listing and 5% onwords every 15 days
Staking	6%	12.037.038.000,00				100% Starting from listing
TOTAL	100%	200.617.300.000,00		1.500		


Listing Circulation Token	SWPT Amount
Public Sale	5.015.432.500,00
Founders	1.504.629.750,00
Advisors	1.003.086.500,00
Strategic Reserve	2.497.685.385,00
Marketing	1.504.629.750,00
Ecosystem growth	1.404.321.100,00
Total *	11.425.155.235,00
	* staking excluded

13 | Token Economics

Tokenomics

Category	BNB Amount		
Marketcap at listing	862,28 BNB		
IDO Hardcap	1.500 BNB		
IDO Softcap	750 BNB		





Social



More info





14 | Quick links